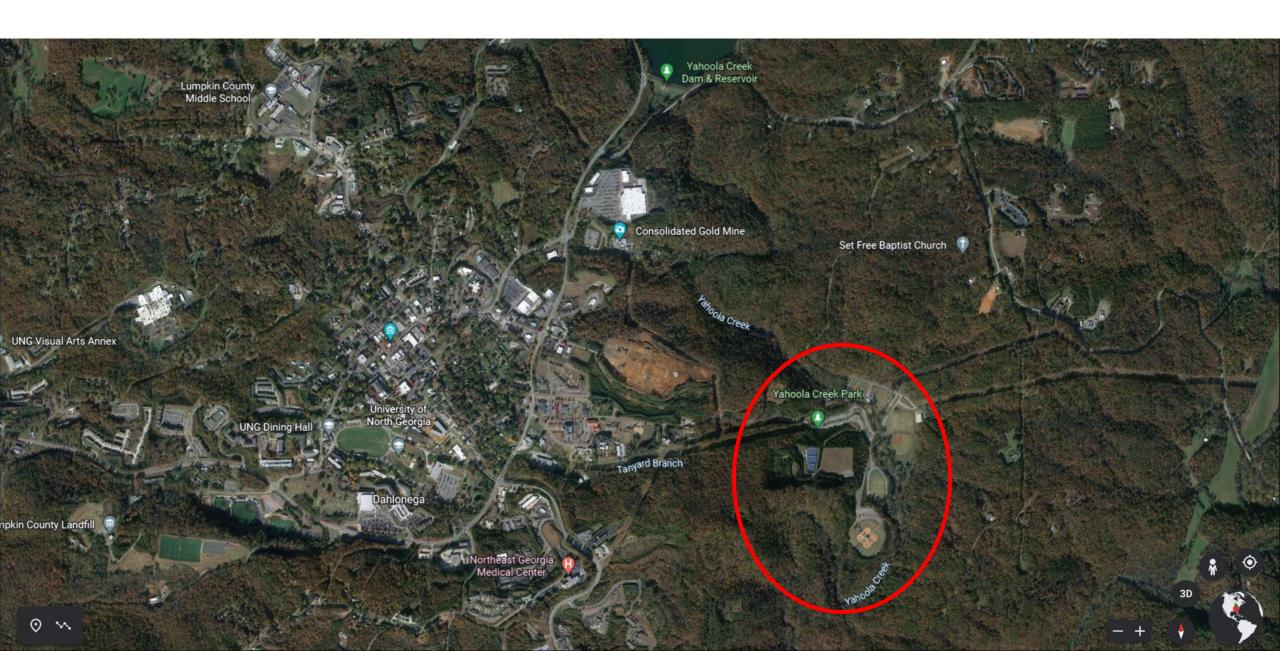


### **Yahoola Creek Park**



#### **Administrative**

- \* Park anywhere, but do not take cars over the bridge (red X)
- \* Bus parking (follow pink arrow)
- \* Team tents on baseball field or adjacent field only (blue circle)
- \* Registration and comp HQ (green circle)
- \* Coaches meeting by flagpole on soccer field (orange circle)
- \* Concessions and restrooms are available (bldg at yellow circle)
- \* Awards (purple circle)

#### **Timeline**

**0700 Registration opens** 

**0815** Coaches meeting

0900 Team run

1000 Event 2

1115 Event 3

1230 Event 4

1345 Event 5

1500 Award setup

1530 Awards

1600 Dismissed



### **Event Overview**

Team Run

Sandbag Relay

Tire Flip

CCR

Rope Bridge



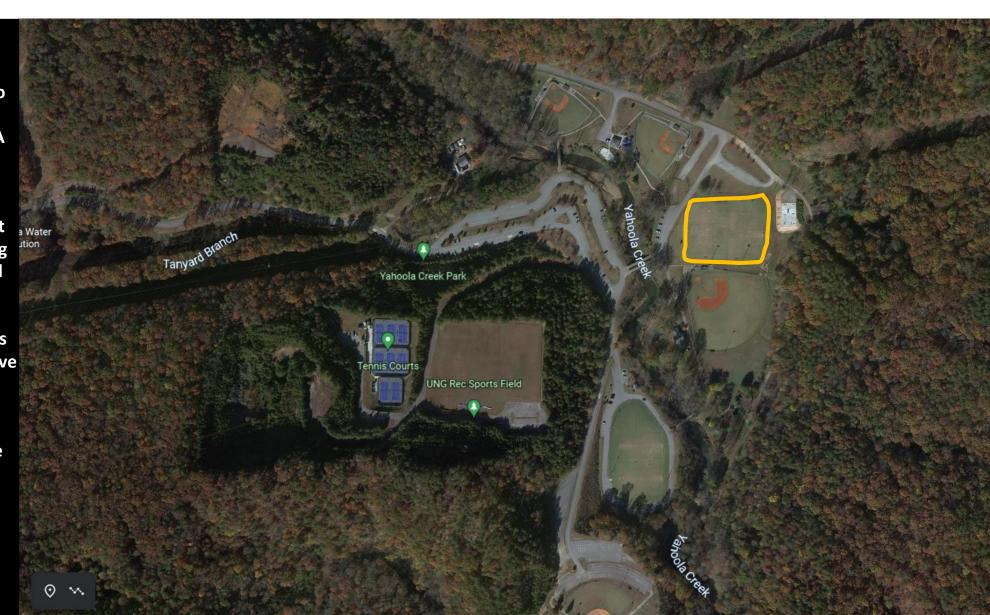
#### **Team Run Overview**

- \* Course is exactly 2 miles
- \* Course is 1 mile out, 1 mile back
- \* Out is uphill (300 feet ascent)
- \* Entire run is on a paved road
- \* 1-minute staggered start by school
- \* Teams must stay in right lane
- \* Overtake slower teams in left half of right lane
- \* Times to the hundredth of a second tion
- \* This is the tie-breaker event
- \* Coaches should plan to time their team



# **Sandbag Relay Overview**

- \* Ten, 30 lb sandbags
- \* Raider 1 moves 10 sandbags, up to two at a time, from Circle A to B
- \* Raider 1 then goes back to Circle A to grab up to two more to Circle B and continues until all bags are at Circle B
- \* As soon as the first bag(s) arrive at Circle B, Raider 2 can start carrying to Circle C. This continues until all 10 bags have moved to Circle F
- \* Raiders 6 through 10 reset course
- \* Female Division only carries 6 bags
- \* Mixed Division use females to move 6 bags from Circles D to E, E to F, F to E, and E to D. All other movements will have ten bags
- \* Penalty for not placing bags inside circles
- \* Penalty for dropping bags in an egregious manner (setting bags down protects the bags and is ok)





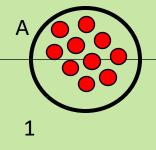


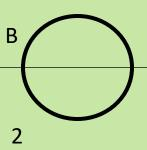


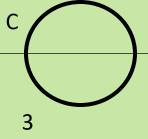


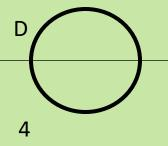


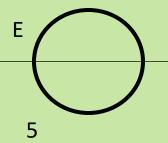
- \* 10, 30 lb sandbags must work their way from Circle A to Circle F by Raiders 1 5 and then reset by 6 10
  - \* Mixed division teams must have females as Raiders 5 8. Those four Raiders will carry six bags
- \* Circles are all five yards apart, and the turn around cones are 25 yards from the center line between circles
- \* Raiders can carry up to 2 bags at a time. Once placed in set-down circle, go in most direct manner to get more
- \* Raiders can begin carrying as soon as there are any bags that arrived to be carried forward
- \* If Raider sets a bag(s) on the course, s/he must retrace steps to retrieve it (there is no penalty for this)
- \* Penalties for not taking care of the bags (read, dropping them) or for setting them over the line of the circle

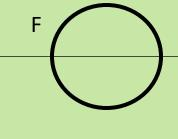






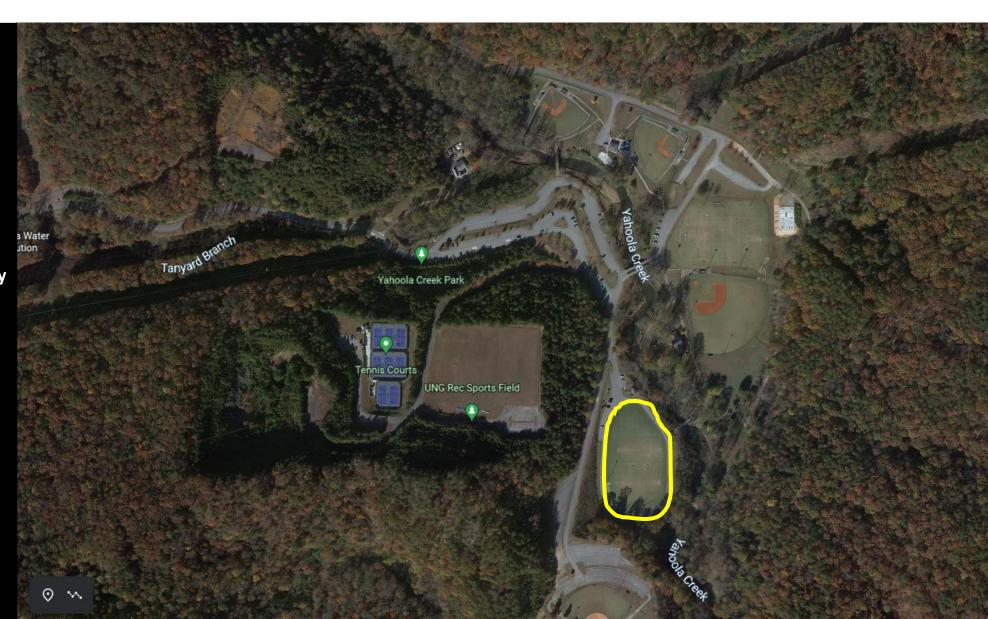


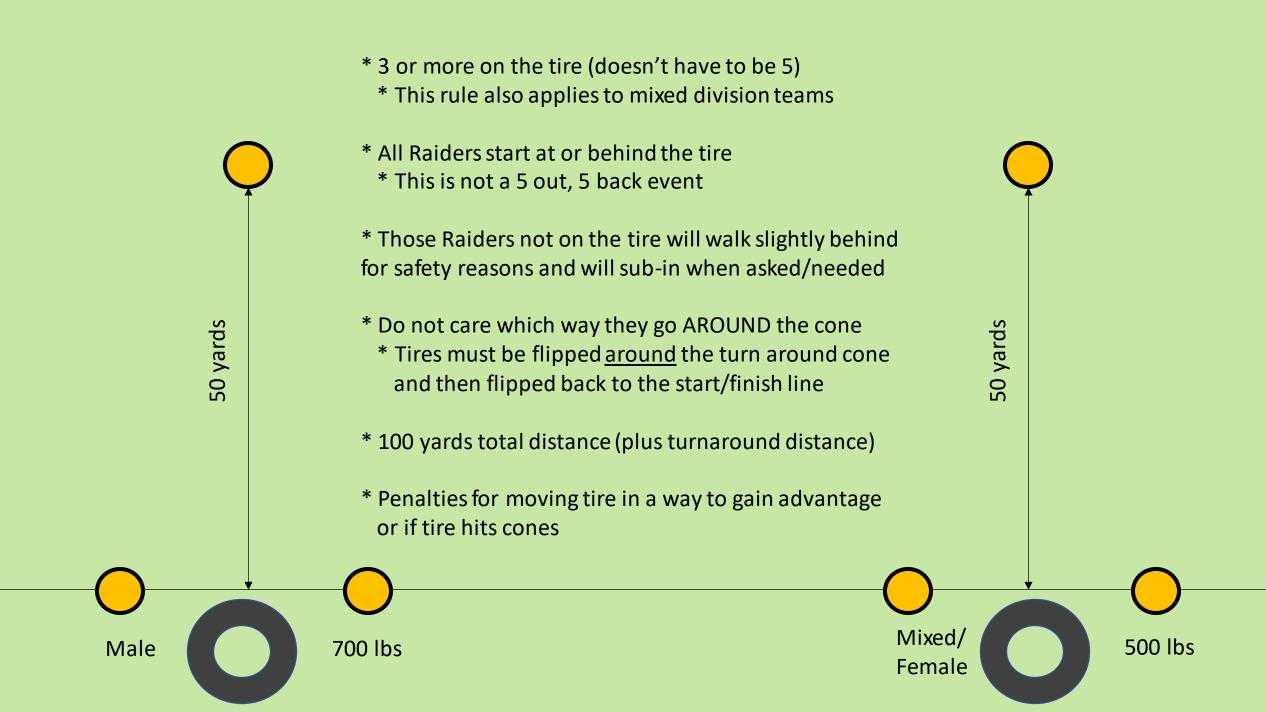




# **Tire Flip Overview**

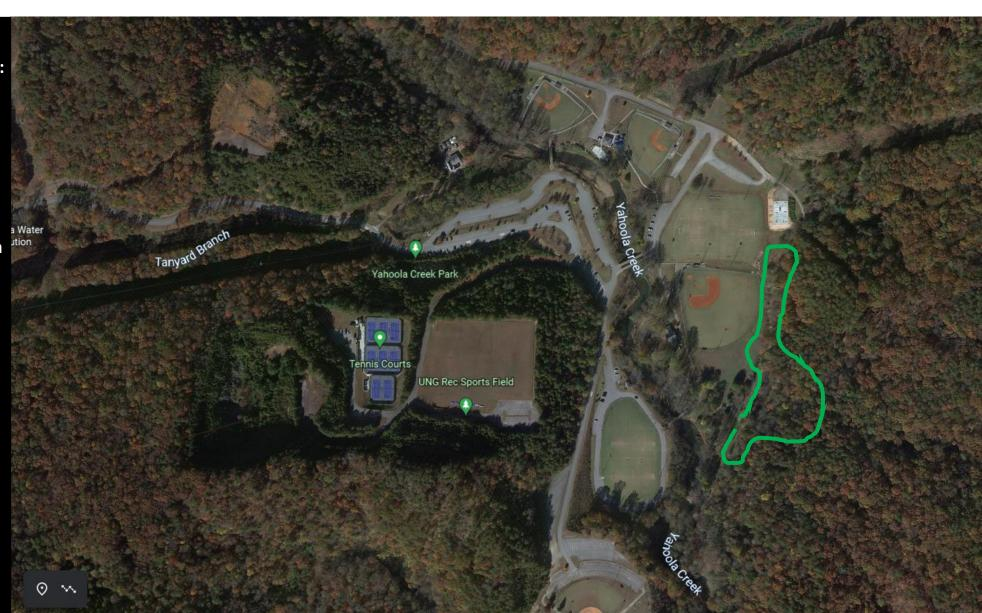
- \* Old school tire flip
- \* 3 Raiders minimum to flip
  \* Others walk slightly behind
- \* Teams can readily swap at their discretion (as often as necessary)
- \* Must go 50 yds and then around the turn around cone
- \* Which way does not matter
- \* Tire must be flipped, not rolled
- \* Time stops when tire is completely over the finish line
- \* Penalty for rolling the tire
- \* Penalty for safety and profanity





### **CCR Overview**

- \* Equipment includes (ALL divisions):
- 1 x 110 lb litter
- 4 x 35 lb rucks
- 2 x rubberized M16 replica rifles
- \* Course distance is about 0.6 miles
- \* There are no man-made obstacles
- \* Half of course is hilly and wooded, half is flat and on a field
- \* Object is to move all items through course as fast as possible
- \* Penalty for equipment abuse



# **Rope Bridge Overview**

- \* Standard rope bridge that follows 2019 6<sup>th</sup> BDE Raider SOP guidelines
- \* All rope bridge courses ~60 ft
- NOT over water (sorry!)
- \* 120' rope will be sufficient
- \* Rope can start in the bag or back coiled but must be behind anchor

