25 Years of Manufacturing Excellence





Premier EX Pro

Combined Fire & Extinguishing

Control Panel


Premier EX Pro

Combined Fire & Extinguishing Control Panel



EX-OER (37-097)

The EX-OER output expansion relay board can be mounted inside the EX Pro to provide voltage-free changeover relay contacts for reset, mode, discharged, abort and additional 1st stage, 2nd stage output and extract fan output. One unit can be used.



EX-RSI (37-098)

EX-RSI is a remote status indicator connected to the EX-PRO panel via RS485 output providing the following: auto/manual mode selection, manual release, first/second stage alarm, gas discharged and abort.



The EX Pro is the latest modern designed extinguishing panel from Zeta Alarm Systems, fully complying with EN54 parts 2 & 4, and EN 12094 part 1.

Featuring a blue 4 x 20 LCD display with a list of extra features such as memory log of fire, fault and system events, adjustable flood times and countdown of extinguishing sequence.

The panel is assembled in a very modernised enclosure and construction for ease of termination.

Features

- ✓ Integral PSU (2.0 Amp)
- √ 4 x 20 LCD Display
- √ Countdown
- Extinguishing Delay Timer (0-60 seconds)
- √ Flooding Time Programming
- √ 1.0A Bottle Output

- ✓ Optional 8 Way Relay
- ✓ Aux (Fan Output)
- ✓ Alarm/Fault log (100 Events)
- ✓ RS485 Output
- ✓ Optional 8 Way Relay Output

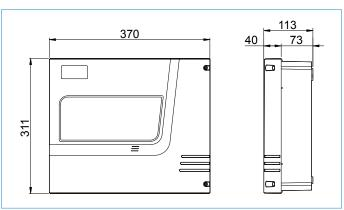
Indications	
Power	✓
Fault	✓
1st Stage Alarm	✓
2nd Stage Alarm	✓
Gas Fired	✓
Bottle Monitoring	✓
Manual Release	✓
Abort	✓
Auto Mode	✓
Manual Mode	✓
Control	
Double Action Manual Release	✓

Premier EX Pro

Combined Fire & Extinguishing Control Panel

Technical Information

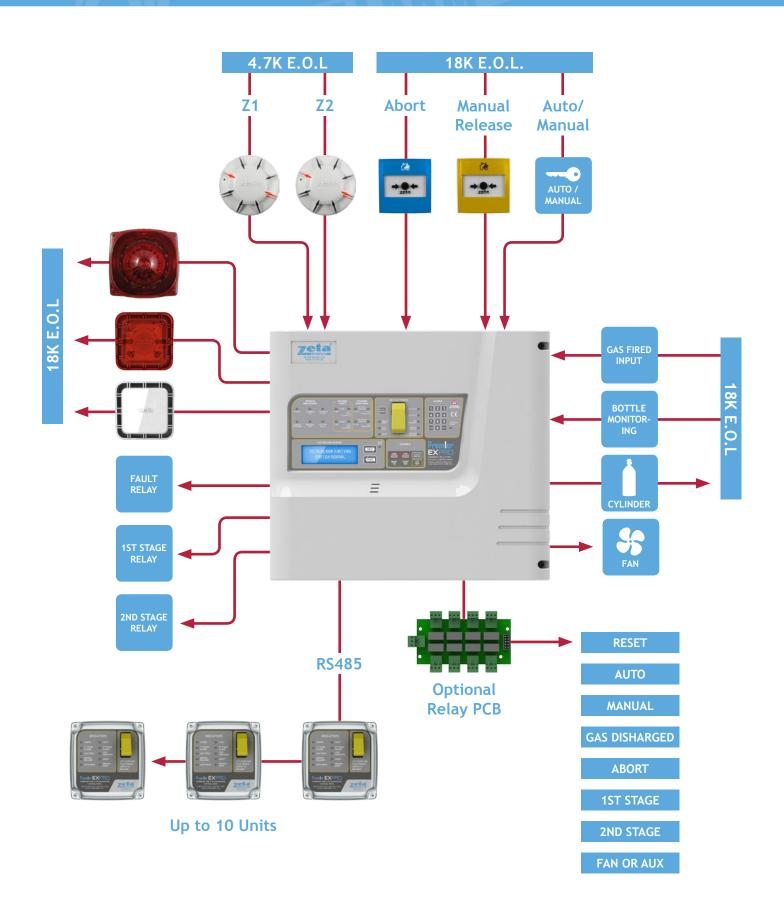
Model	EX-PRO			
Part Number	37-096			
Supply Voltage	230 AC +/- 10%			
System Voltage	24 VDC (Nominal)			
Detection Zones				
Zone Voltage				
Zone Capacity	32 Devices			
No. of Detection Zones	2 - EOL (4.7k)			
Line Monitoring for Open & Short Circuit	Yes			
Max Cable Length per Zone	250m			
Zone Quiescent Current	2mA max - EOL			
Sounder Outputs				
No. of Sounder Circuits	3 (S1A, S1B for 1st Stage, S2 for 2nd Stage)			
Sounder Output Rating	21-28 VDC, fused at 150mA per circuit			
Max Cable Length	60m			
Auxilliary Outputs				
No. of Auxilliary Outputs	5 (fault, 1st stage fire, 2nd stage fire, extract fan, gas fired output)			
Relay Rating	(30V - 1 Amp)			
Extinguishant Release Outputs				
Bottle Output	1.0 Amp - EOL 18K			
5 Monitored Inputs	Manual release, low pressure, gas fired, auto input & abort			
E.O.L Value	18K			
General				
Battery Space	Up to 2 x 7.0 AH, 12V DC SLA batteries			
IP Rating	IP32			
Operating Temperature	-10 to 50°C			
Box Dimensions (mm)	(W) 370 x (H) 311 x (D) 113			



Indications	
4 x 20 LCD	
Power	<u> </u>
Common Fire	<u> </u>
	<u> </u>
Common Fault General Disablement	<u> </u>
	<u> </u>
General Test	<u> </u>
System Fault	<u> </u>
Zonal Fire	√
Zonal Fault/Test/Disabled	√
Alarm Active	√
Alarm Fault/Test/Disabled	<u> </u>
Manual Mode	√
Auto Mode	✓
Abort	✓
Released	✓
Activated	✓
Pre-activated	✓
Manual Release	✓
Flooding Zone Fault	✓
Controls Active	✓
More Data	✓
Control	
Double Action Manual Release	✓
Auto/Manual	✓
Next	✓
Prev	✓
Start 1st Stage Sounders	✓
Stop 1st Stage Sounders	✓
Silence Buzzer	✓
Reset	√
Reset CIE	√
LED Test	✓

Premier EX Pro

Combined Fire & Extinguishing Control Panel



Premier EX Pro - Product Range

	Model	Part No.	Description
	EX-PRO	37-096	Premier EX Pro Extinguishing Panel
	EX-RSI	37-098	Premier EX Pro Remote Status Indicator (Repeater)
-	EX-OER	37-097	Premier EX Pro Output Expansion Relay PCB
(A) → ⊕ ←	ZT-CP3/Y	43-630	Gas Extinguishing Call Point
C €	ZT-CP3/B	43-631	Abort Call Point
	CP3-FMB/Y	43-639	Call Point Flush Mount Bezel
	CP3-FMB/B	43-640	Call Point Flush Mount Bezel
2019	CP3-CV	43-636	Call Point Protective Cover
-6	CP3-KEY	43-637	Call Reset Key
7.64 → <u>•</u> •••••••••••••••••••••••••••••••••••	ZT-CP3/WP/Y	43-634	Weatherproof Manual Release Unit (Surface Mount)
	ZMTF/8R	42-032	Maxitone Sounder/Flasher for 1st Stage
	ZMTF/8C	42-032C	Maxitone Sounder/Flasher for 2nd Stage

Other Zeta Products













Available now from:





Tel: +44 (0) 1792 455 175 Fax: +44 (0) 1792 455 176

Email:info@zetaalarmsystems.com Web: www.zetaalarmsystems.com

Detection House 72-78 Morfa Road Swansea SA1 2EN United Kingdom