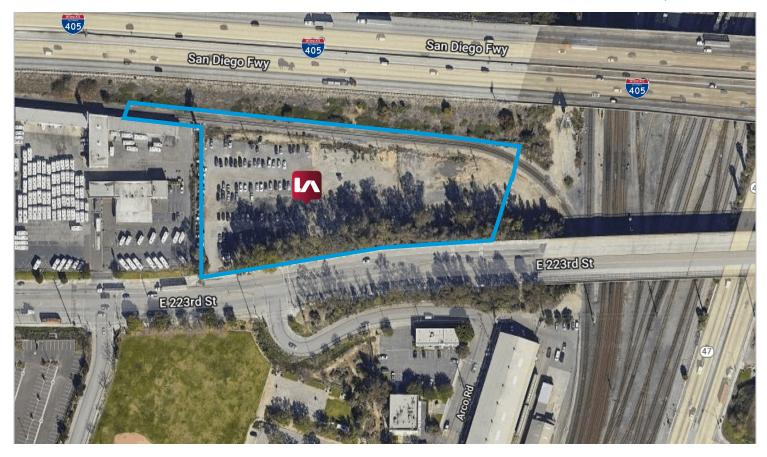
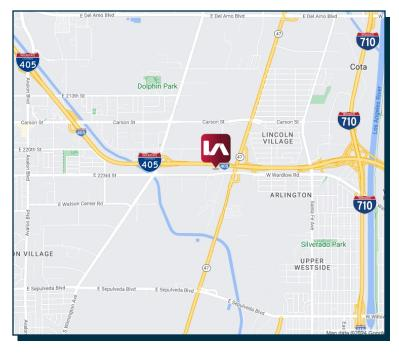


SALE DEVELOPMENT OPPORTUNITY

2403 E. 223RD, CARSON, CA 90810





PROPERTY DETAILS

Available: ±182,746 SF / ±4.2 acres of Land

Price: \$9.8M

Zoning: Commercial Automotive

APN: 7315-012-002, & 7315-012-804

- Carson Auto Row
- Permitted Uses Include Sales. Service,
 Rental & Leasing of*: Automobiles,
 Recreation Vehicles, Trucks, Motorcycles
 Permitted Uses Click Here
- Low Business License Fees & Utility Taxes
- Freeway Visibility: ±310,000 Average Daily Volume

*Provided special limitations

LOCAL EXPERTISE. INTERNATIONAL REACH. WORLD CLASS.



Ron Mgrublian
Principal | DRE# 01902882
P: +1(562)354-2537
E: rmgrublian@leelalb.com

@leeassociateslalb



CONNECT WITH US ON OUR SOCIALS!

@leeassociateslalb



@LeeAssociatesLA

Copyright © Lee & Associates. All rights reserved. No part of this work may be reproduced or distributed without written permission of the copyright owner. The information contained in this report was gathered by Lee & Associates from sources believed to be reliable. Lee & Associates, however, makes no representation concerning the accuracy or completeness of such information and expressly disclaims any responsibility for any inaccuracy contained herein.

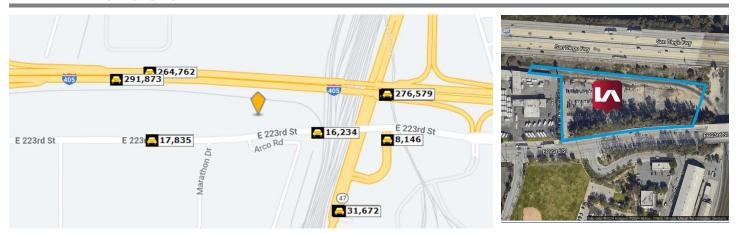


SALE DEVELOPMENT **OPPORTUNITY**

2403 E. 223RD, CARSON, CA 90810

| | 1 mile | 3 miles | 5 miles |
|-------------------------------|-----------|-----------|-----------|
| Census 2020 Summary | | | |
| Population | 12,742 | 172,087 | 592,843 |
| Households | 3,545 | 50,904 | 187,278 |
| Average Household Size | 3.59 | 3.27 | 3.10 |
| 2023 Summary | | | |
| Population | 12,501 | 171,434 | 589,835 |
| Households | 3,494 | 50,988 | 187,721 |
| Families | 2,842 | 38,976 | 134,556 |
| Average Household Size | 3.57 | 3.25 | 3.07 |
| Owner Occupied Housing Units | 2,540 | 29,770 | 85,302 |
| Renter Occupied Housing Units | 954 | 21,218 | 102,419 |
| Median Age | 35.7 | 37.1 | 34.3 |
| Median Household Income | \$84,019 | \$82,613 | \$70,361 |
| Average Household Income | \$109,335 | \$110,971 | \$97,102 |
| 2028 Summary | | | |
| Population | 12,211 | 169,665 | 584,737 |
| Households | 3,445 | 50,909 | 188,214 |
| Families | 2,807 | 39,007 | 134,790 |
| Average Household Size | 3.54 | 3.22 | 3.04 |
| Owner Occupied Housing Units | 2,531 | 30,269 | 86,714 |
| Renter Occupied Housing Units | 914 | 20,640 | 101,500 |
| Median Age | 37.7 | 38.5 | 35.8 |
| Median Household Income | \$93,745 | \$93,978 | \$81,327 |
| Average Household Income | \$127,128 | \$128,834 | \$113,124 |
| Trends: 2023-2028 Annual Rate | | | |
| Population | -0.47% | -0.21% | -0.17% |
| Households | -0.28% | -0.03% | 0.05% |
| Families | -0.25% | 0.02% | 0.03% |
| Owner Households | -0.07% | 0.33% | 0.33% |
| Median Household Income | 2.21% | 2.61% | 2.94% |
| | | | |

TRAFFIC COUNT



LOCAL EXPERTISE. INTERNATIONAL REACH. WORLD CLASS.



Ron Mgrublian Principal | DRE# 01902882 P: +1(562)354-2537 E: rmgrublian@leelalb.com

CONNECT WITH US ON OUR SOCIALS!



www.lee-associates.com • @leeassociateslalb

@leeassociateslalb





@LeeAssociatesLA

Copyright © Lee & Associates. All rights reserved. No part of this work may be reproduced or distributed without written permission of the copyright owner. The information contained in this report was gathered by Lee & Associates from sources believed to be reliable. Lee & Associates, however, makes no representation concerning the accuracy or completeness of such information and expressly disclaims any responsibility for any inaccuracy contained herein.