FIRESTOPPING

The Hidden Solution that Compartmentalizes

Vic Wootton A/T Firestop and Fireproofing Solutions

Firestop

What is Firestop Where Required Why Important Who Installs Type of Products How to Install

A/T Firestop and Fireproofing SOLUTIONS Inc.

PERSONAL PROFILE:

Victor Wootton

& 5 years with A/D Fire Protection Systems

- Manufacture rep and Product Manager
- ⊗ 10 years managing A/T Firestop

A/T Firestop and Fireproofing SOLUTIONS Inc.

COMPANY PROFILE


 Specialty Firestop Contractor
 Over 15 years Experience
 In Process of becoming ULC Accredited

What is Firestop?

& A **firestop**, is a fire protection system made of various components used to seal openings and joints in fire-resistance rated wall and/or floor assemblies.

Compartmentalize

- This hotel has fire rated walls and floors
- & Maintain Fire Separations
- Each unit is firestopped to contain the fire (and smoke) from spreading



Definitions

- & <u>Rating</u> criteria are derived from the standard CAN/ULC-S115.
- Intumescent is a substance which swells as a result of heat exposure, thus increasing in volume

& <u>NBCC Ratings</u>:

- <u>F (Fire) Ratings</u> are the standard ratings required by the NBCC for the vast majority of situations
- <u>FT (Transmission of Heat) Ra</u>tings are required at firewalls and at floors above basements.

Definitions

- & Annular Space the opening around the penetrating item.
- ⊗ <u>Penetrating item</u> building services; cables, cable trays, conduits, ducts, etc. that pass through a F.R. wall or floor.
- & Firestop System Firestop material tested in specific assembly

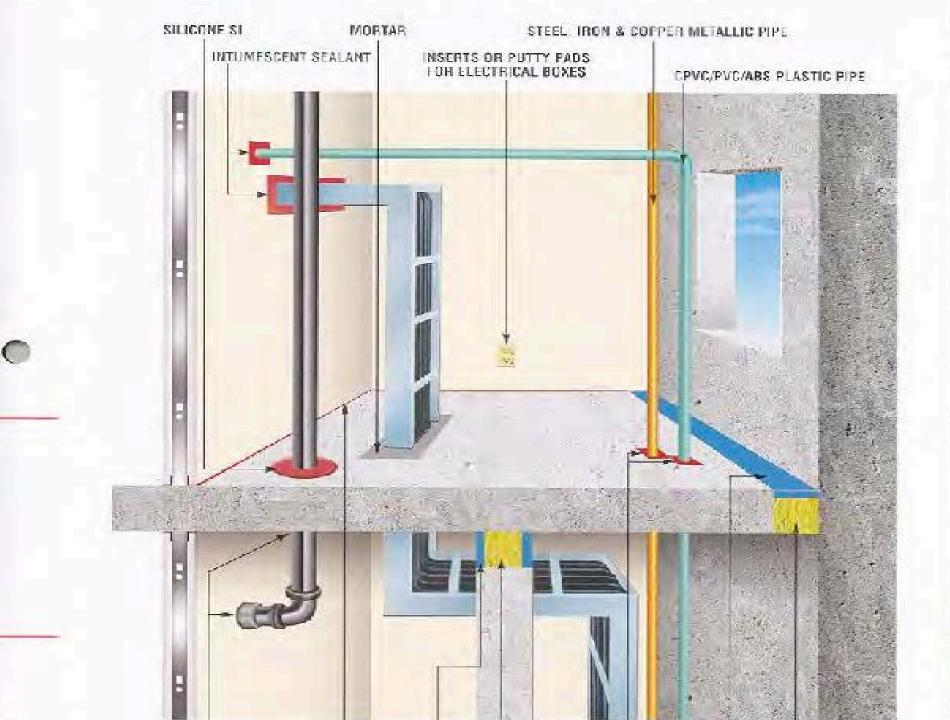
Where is Firestop Required?

- & Industrial, Institutional & Commercial
 - & Apartment Buildings
 - & Hospitals
 - & Schools
 - & Nursing Homes
 - & Office Buildings

Where is Firestop Required?

& Where fire rated assemblies are being penetrated

- Fire Command Centers
- o Stairwells
- Mechanical rooms
- I.T. Rooms
- Etc.



Why is Firestop Important?

& Life Safety
& Building Code Requirement

Occupancy
Liability
Water Seal
Limit Losses

Production

Who Installs Firetop?

& Specialty Firestop Contractors

- & Trades
 - $_{\circ}$ Drywall
 - **I.T.**
 - \circ Plumber
 - $_{\circ}$ Electrician
 - $_{\circ}$ Mason
 - ∘ Etc.

Firestop Products

- & Mineral Wool
- & Intumescent Sealant
- & Silicone
- & Silicone SL
- & Acrylic Sealant
- & Spray
- & Mortar
- & Foam

- & Collars
- & Wrap Strip
- & Putty Pads
- & Inserts
- & Putty
- & Pillows/Blocks
- & Sleeves
- & Composite Sheets

Mineral Wool





- & Firestop Backer
- Rock Fiber
- Pre-cut to required width & depth
- Size:
 - 2" wide X 4" deep X 48" long
 - 3" wide X 4" deep X 48" long
 - 4" wide X 4" deep X 48" long

Intumescent Sealant

- & Premium Sealant
- & Expand with heat
- Listed in majority of Tested Systems
 - & Cables
 - & Small Plastic Pipes



Silicone (non-sag and self-leveling)

 Water resistant
 Usable at any temperature



SILICONE (self-leveling)



Acrylic Sealant



- Water Based
- Economical

Firestop Spray




& Fast & Less Material & Economical


Mortar



Large Opening Solution



Can remedy an opening as big as <u>24 sq. ft.</u> in one day



Collar

- Device for Plastic Pipes
- Expand to close melting pipe



WRAP STRIP





Plastic Pipes (Similar to Collars) Make Collars on Site Economical One Size

Putty Pads





Installed around back of electrical box
 Allows for closer placement of boxes in Fire Separations

Inserts





- & Installed inside at back of electrical box
- & Allows for closer placement of boxes in Fire Separations
- & Ideal for retrofit where back of box is not accessible

PUTTY



- ⊗ For Moderate Active Openings
- & Stays pliable
- & Reusable
- & No sealant required

Pillows

AL	FIREBARRIER	1
-	ADPILO5	4

- & For Active Openings
- & Reusable
- & No sealant required

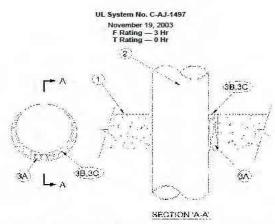
How to Install Material

& Select Systems that are Project Specific (submittal)
& What is the rating required?
& What is penetrating floor or wall?
& What is floor or wall made of?
& What is the Annular Space?



- 2 hour rated concrete floor
- 2" Copper pipe penetration
- 0" to 1" Annular Space

cUL Fire Test Design No. C-AJ-1497



1. Floor or Wall Assembly — Min 4-1/2 in, thick reinforced lightweight or normal weight (100-150 pcf) concrete. Floor may also be constructed of any min 6 in, thick hollow-core Precast Concrete Units*. Wall may also be constructed of any UL Classified Concrete Blocks*. Max diam of opening is 1-1/8 in. larger than diam of through-penetrant (Item 2). Max diam of opening in floors constructed of hollow-core precast concrete units is 7 in.

See Concrete Blocks (CAZT) or Precast Concrete Units (CFTV) categories in the Fire Resistance Directory for names of manufacturers.

2. Through-Penetrant — One metallic pipe, conduit or tubing to be installed either concentrically or eccentrically within the firestop system. Pipe, conduit or tubing to be rigidly supported on both sides of floor or wall assembly. The annular space shall be min 0 in. (point contact) to max 1-1/8 in... The following types and sizes of pipes, conduits or tubing may be used:

A. Steel Pipe - Nom 24 in. diam (or smaller) Schedule 10 (or heavier) steel pipe.

B. Iron Pipe - Nom 24 in. diam (or smaller) cast or ductile iron pipe.

C. Conduit — Nom 6 in. diam (or smaller) steel electrical metallic tubing or steel conduit (EMT).

D. Copper Pipe or Tubing - Nom 6 in. diam (or smaller) Type L (or heavier) copper tubing.

Page 1 of 2

Thank you

Questions?